Food Consumption and Assimilation of The Adult Dog Conch Laevistrombus canarium (Linnaeus 1758) at Different Temperatures

Husna, W. N. W. H.¹, Nurul-Amin, S. M.², Mazlan, A. G.³ and Cob, Z. C^{1*}

¹School of Environmental and Natural Resource Science, Faculty of Science and Technology, UniversitiKebangsaan Malaysia, 43600 Bangi, Selangor, Malaysia

²Department of Aquaculture, Faculty of Agriculture, Universiti Putra Malaysia, 43400 Serdang, Selangor, Malaysia

³Institute of Oceanography and Environment, Universiti Malaysia Terengganu, 21030 Kuala Nerus, Terengganu, Malaysia.

*Corresponding author: zaidicob@gmail.com, nursailormoonsakura@yahoo.com,

sm_nurul@upm.edu.my, magfish05@yahoo.com

Received: 1st Nov 2018 Accepted: 24th Jul 2019

Published: 28th Aug 2019

DOI: https://doi.org/10.22452/mjs.vol38no2.7

ABSTRACT Laevistrombus canarium (Linnaeus 1758) or the dog conch is a highly important fishery species with great potential for introduction into aquaculture. The present study evaluates food consumption and assimilation by the adult conch at different temperatures (i.e. 22°C, 26°C, 30°C and 34°C). The conchs were acclimated for one week in stocking tanks with well-aerated seawater of 30 PSU salinity and at ambient temperature of 26°C. Prior to experimentation, the gastric emptying level of the conchs were standardized by allowing them to feed till satiation, followed by 24 h starvation. Ten similar sized aquaria (20 x 15 x 15 cm) were used, each containing one individual conch. Each conch was provided with similar quantity of food (~ 102.13 ± 0.45 mg of sinking pellets) and they were allowed to feed within a 24 h period. The food consumption rate for adult conchs was significantly different (p<0.05) between different temperature regimes. Hence, the food absorption efficiency was also affected (p<0.05), which ranged from 55.21% to 74.75%. The food energy absorbed showed significant variations between temperatures (p<0.05). Higher food consumption and assimilation was recorded at 26°C followed by 30°C, 34°C and 22°C. Adult L. canarium can adapt well in captive conditions by efficiently digesting particularly food pellets. However, more studies are still needed, particularly by adopting longer exposure times as well as higher temperature ranges, in order to better understand the effect of temperatures on the species.

Keywords: Absorption efficiency, energy absorbed, laboratory condition, Merambong shoal, siput gonggong.

INTRODUCTION

Dog conch locally or addressed as 'siput gonggong' is a marine gastropod mollusk species of high economic value (Cob et al., 2008a, Cob et al., 2008b, Cob et al., 2014). It is traditionally collected by the locals for food (Cob et al., 2005; Chuang, 1973) and therefore has great aquaculture potential (Castell, 2003; Cob et al., 2011). Abbott (1960), Amini and Pralampita (1987), Cob et al. (2005) and Erlambang and Siregar (1995) in their studies revealed that this herbivorous (microphagous) mollusk species is generally abundant wherever it occurs and were mostly associated with nearshore sandy mud bottoms areas. Other studies described this species as a tropical marine gastropod closely associated to seagrass bed ecosystems (Cob et al., 2012: Robertson, 1961). Theyare dominant herbivorous among the mollusks in the seagrass bed areas (Cob et al., 2005; 2008c; 2009a; 2009b; 2009c), grazing on delicate filamentous algae or thin layers of organic material from seagrass blades or sand grains (Cob et al., 2014). They were also more active at night than daytime andwere constantly searching for food even when their shells were partially exposed during ebb tide (pers. obs.).

Information regarding important physiological parameters such as food consumption, food absorption efficiency and food energy conversion are vital and urgently

needed if the species is to be introduced into aquaculture. According to Staikou and Lazaridou-Dimitriadou (1989), consumption and assimilation are fundamental stages of energy transport from one trophic level to another, and many terrestrial gastropods being primary consumers, important role an in play the functioning of ecosystems. In addition, budgets were energy determined taking into account acquisition (consumption and absorption) (Navarro et al., 2002). Thus. essential perform to a quantitative study if food ingestion and assimilation in marine snails due to assess their role in ecosystems dynamics (Mason, 1970; Charrier & Daguzan, 1980; Staikou & Lazaridou-Dimitriadou, 1989). Nevertheless, preliminary observations on this tropical conch species showed that they readily consumed the introduced food pellet, which allowed for direct measurements of food consumption rate.

Water temperature is one of the major environmental factors that play an important role in determining the scope for growth (SFG) and reproduction of marine organisms (MacDonald & Thompson, 1986: Bayne & Hawkins, 1990; Navarro & Torrijos, 1995). addition. In temperature is also among the most important environment factors crucial in the study of physiology (Resgalla et al., 2007). To date, information regarding the food consumption and assimilation of this species is very

limited due to lack of studies and knowledge about their ecological importance. The objectives of this study were to determine the food consumption rate and food absorption efficiency of adult *L. canarium* at different temperatures.

MATERIALS AND METHODS

Sampling and Acclimation

Conch samples were collected from the Merambong shoal seagrass bed, which is located within the Sungai Pulai estuary, Malaysia

(01°19.778'N, 103°35.798'E) (Figure 1). Merambong shoal has one of the most extensive seagrass beds in Malaysian waters and probably the largest in South East Asia (Bujang et al., 2006). Adult L. canarium were randomly collected during extremely low tide, i.e. between 1.5 to -2.7 MSL tide levels. Adult conch can easily be recognized by their thick and flared outer columella lip (CFMS, 1999; Cob 2009b). Samples et al.. were immediately transported the to hatchery facility at Universiti Kebangsaan Malaysia, Bangi. Selangor, Malaysia.

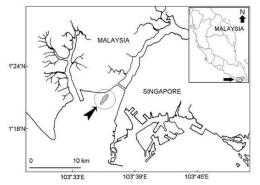


Figure 1. Merambong shoal seagrass bed at the western Johor Straits, Malaysia.

In the hatchery, L. canarium were acclimated in stocking aquaria (length x width x height = $1.2 \times 0.5 \times 10^{-10}$ 0.58 m³, 400 L) for one week prior to the experiment. The stocking aquaria were supplied with well-aerated seawater of 30 PSU salinity, and at temperature 26°C. ambient of Commercial sinking pellets (®HIKARI MARINE MARINE-S-™, crude protein min.48%) were offered daily by allowing them to feed to

satiation. A known weight of food was supplied ad-libitum to the individual conch. Water quality parameters such as water temperature, pH, dissolved oxygen and salinity were monitored twice daily by using a mercury thermometer, pH meter, an oxygen meter (YSI Model 59, Yellow Springs Instrument Company OH, USA), and a portable refractometer (ATAGO) respectively. Total ammonia nitrogen (NH₃-N) was measured by using the

salicylate method for seawater (HachTM 8155). method The seawater was changed once every three days to prevent accumulation of metabolic wastes and dead individuals immediately removed if were encountered.

Experimental Set Up

After acclimation, only healthy conchs were selected, which was based on their activeness. The selected individuals were then measured (total shell length, mm) and weighed (total weight, g), and transferred into individual experiment tank of 20 cm length, 15 cm width and 15 cm height. Shell length and total weight for the conchs used in the experiment ranged between 54.00 to 69.00 mm, and 18.00 to 41.00 g, respectively.

Α continuous re-circulating system was set up to measure food consumption at each temperature as shown in Figure 2. The conchs were exposed to four different temperatures i.e. 22, 26, 30 and 34°C. The system comprised of ten experimental tanks (T1 to T10) and one control tank (T0), in а temperature-controlled water bath. For the treatments with temperature above ambient the water bath temperature was gradually raised to the target temperature at a rate of 1°C day⁻¹ by using a thermostat heater (E-JET heater 200 W. Penang. Malaysia) and a heating circulator (Grant OptimaTM T100, Grant Instruments, Cambridge, England). On the other hand, for the treatment with temperatures below ambient a chiller fitted with a circulator (HS-28 A, 250-1200L/H, Guangdong Hailea Grouph Co. Ltd) was used.

The conchs were maintained in their respective experimental temperature for a week. Prior to laboratory experimentation, the hunger levels (gastric emptying levels) of the conchs were standardized by 24 h starvation after a satiated meal. One animal was placed in each tank (T1 to T10) containing 4 L of well aerated and filtered seawater (0.45 µm). The control tank (T0), which was setup to obtain a correction factor for each treatment, also contained one animal but no food was given. Screens of 1.00 mm mesh size were fitted at the inflow and outflow of each tank to prevent the food and faeces from escaping. Each tank was provided with similar quantity of food pellets $(102.13 \pm 0.45 \text{ mg})$ and the conchs were allowed to feed within a 24 h period. After the 24 h feeding period, the seawater flow was stopped and the remaining uneaten pellets and faeces were collected and weighed to the nearest 0.1 mg using an analytical balance (A & D Company, Limited). experimentation, Throughout all conchs survived under the different temperature treatments.

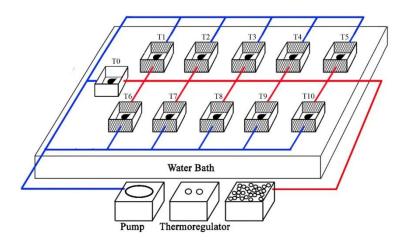


Figure 2. The experimental setup for measurement of food consumption in *Laevistrombus canarium*. Experimetal tanks (T1 to T10) were provided with sinking pellets, while T0 is a control experiment without food.

Laboratory Analyses

The food consumption (FC) was calculated using the equation below (Britz, 1995):

$$FC(mg) = F - R \qquad \dots (1)$$

where, FC = consumption (mg), F = initial food weight (mg) and R = weight of food remaining (mg) after feeding.

The faeces conch were collected at every four hours till the end of the experiment (the next 24 to 48h), using a Pasteur pipette. The faeces were rinsed with filtered seawater (47 mm diameter, 0.45 µm, Whatman GF/F). The remaining salt that adhered to the faeces were washed using distilled water (Smaal & Widdows, 1994) before oven-dried at 60°C for 24 h to a constant weight. The dried faeces were allowed to cool to room temperature in a desiccator and then re-weighed. Afterwards, they were ashed in a muffle furnace at 550°C for 3 h, cooled to room temperature in desiccators and finally re-weighed to estimate the organic content. Food absorption efficiency (AE) was determined by calculating the organic and inorganic (ash) content of the ingested food and The AE was calculated faeces. following Conover (1966), Bayne and Newell (1983), Kesarcodi-Watson et al. (2001) and Resgalla et al. (2007), using the formula of:

 $AE(\%) = (F - E)/[(1 - E)F] \times 100$

where, F = ash-free dry weight: dry weight ratio of food (g), and E = ash-free dry weight: dry weight ratio of the feaces (g).

The food energy content was determined by using bomb calorimetry (PARR6100, Parr Instrument). The fecal samples were pounded to a fine powder using pestle and mortar. The food energy absorbed were measured following Sobral and Widdows (1997) and Widdows and Johnson (1988) using the formula of:

EA(J/h) = FC x AE x E

where, EA = food energy absorbed (J/h), FC= food consumption rate (g h⁻¹), AE = food absorption efficiency (%) and E= Energy content of food (J g⁻¹). In this study the conversion factor of 1 g dry pellet weight = 16469.46 J was used throughout.

Statistical Analysis

Prior to any statistical analyses, data distributions were tested for normality homogeneity of variances. and Differences in food consumption, food absorption efficiency and food energy absorbed between the four experimental temperatures were then further analyzed via the univariate method. non-parametric Kruskal-Wallis Kruskal-Wallis tests. А nonparametric analysis was conducted for data that depart from the assumptions normality and of homogeneity of variance. Then, posthoc analyses (Dunn's test for nonparametric) comparison tests were performed to examine the differences among temperature regimes with all parameters at 0.05 probability level. Statistical analyses were conducted using **MINITAB®** release 14.1 statistical software.

RESULTS

Food consumption (FC) by canarium different adults L. at temperatures is illustrated in Figure 3. Result indicates that temperature have a highly significant effect on food consumption of adult conchs (Kruskal-Wallis, p<0.05) where the mean FC values at 22° C (2.16 ± 0.23) mg h⁻¹) was significantly lower than all the other temperatures tested. The mean FC values of conchs cultured at $26^{\circ}C$ (4.04 ± 0.12 mg h⁻¹) and $30^{\circ}C$ $(4.03 \pm 0.06 \text{ mg h}^{-1})$ did not differ significantly (Kruskal-Wallis, p>0.05), but both were significantly (Kruskal-Wallis, higher p<0.05) compared with treatment at 34°C $(3.42 \pm 0.16 \text{ mg h}^{-1}).$

...(2)

...(3)

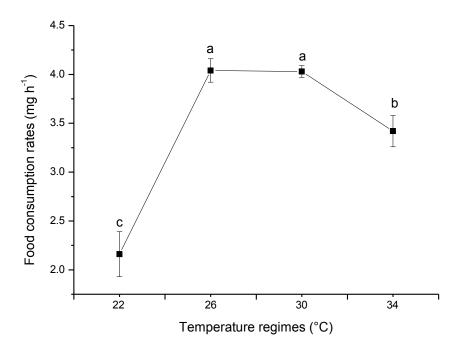
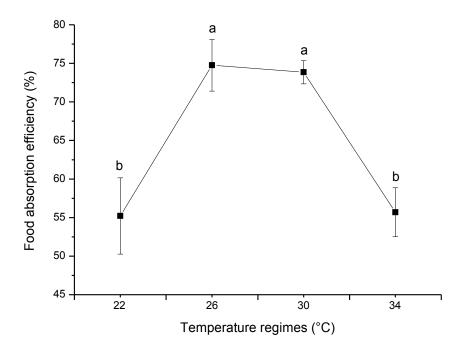
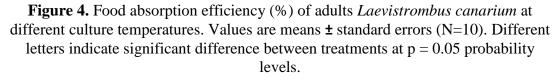


Figure 3. Food consumption rate (mg h⁻¹) by adults *Laevistrombus canarium* at different temperatures. Values are means \pm standard errors (N=10). Different letters indicate significant difference between treatments at p = 0.05 probability levels.

Food absortion efficiency (AE) for adults *L. canarium* is presented in Figure 4. There was also significant different in adult conch's AE values when cultured in different temperatures (Kruskal-Wallis, p<0.05). The AE values recorded at 26° C (74.75 ± 3.35 %) and 30° C

 $(73.85 \pm 1.50 \%)$ were significantly higher compared with AE at 22°C $(55.21 \pm 4.95 \%)$ and 34°C $(55.69 \pm$ 3.18 %) (p<0.05). There was no significant different in AE values between 26°C and 30°C (p>0.05); and between 22°C and 34°C (p>0.05) temperature treatments.





Different culture temperatures affected the amount of food energy absorbed (EA) by adult conchs (Kruskal-Wallis, p<0.05), as demonstrated by Figure 5. The mean EA values recorded at 26°C (50.14 \pm 3.43 J h⁻¹) and 30°C (49.09 \pm 1.46 J h⁻¹) culture temperatures did not differ significantly (p>0.05) but were significantly higher than EA at 22°C (19.14 \pm 2.41 J h⁻¹) and 34°C (31.15 \pm 1.99 J h⁻¹). There was no significant difference in mean EA values between 22°C and 34°C (p>0.05).

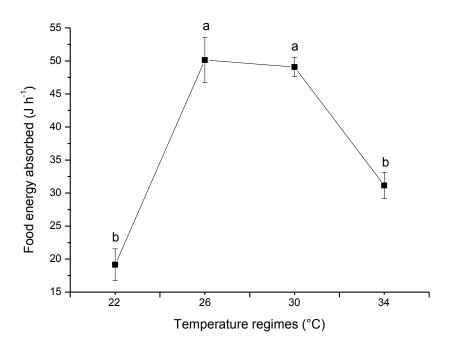


Figure 5. Food energy absorbed (J h⁻¹) by adults *Laevistrombus canarium* at different temperatures. Values are means \pm standard errors (N=10). Different letters indicate significant difference between treatments at p = 0.05 probability levels.

DISCUSSION

This study shows that the food consumption (FC values) of adult conch increased with increasing temperature (22 to 30° C), but then decreased again at a much high temperature (34 °C). This pattern of fluctuations in FC values against temperatures similar when was compared with previous studies reported by several authors such as Kideys (1997), Navvaro et al. (2002), Resgalla et al. (2007) and Yukihira et al. (2000). The natural habitat where the conch was sampled has а temperature ranged fluctuate between

106

27 to 30°C (Cob, 2008a; Husna et al., 2017). Temperatures lower or higher optimum than these values are expected to affect the conch's overall activity and performance. Husna et al. (2019) reported that the conch can tolerate and become acclimatized to temperatures between 26 to 30°C. Marine mollusk general in can regulate their activity in response to temperatures changes in through acclimatization, which may increase their capability to survive (Kinne, 1971: Sobral & Widdows, 1997). This study showed lower activity at lower and higher end of tested temperatures, which indicates that temperatures

beyond the optimal value can be stressful the species studied. to Previous study on carpet clam (Ruditapes decussatus) by Sobral & Widdows (1997) also reported a decline in FC values with increasing temperatures, while Walne (1972) revealed that mollusc species are very reduction vulnerable to in temperatures.

In this study, the AE values for adult conch ranged between 55.21% to 74.75%, which was relatively low compared with other herbivorous gastropods. Peck et al. (1987) reported AE values ranged from 78% to 81% in abalone *Haliotis tuberculate*, while Navarro & Torrijos (1995) reported AE values from 81 to 95% for Chilean abalone *Concholepas concholepas*. On the other hand, Cox and Murray (2006) reported low AE values for the turban snail *Lithopoma undosum*, which ranged between 34.9% and 61.2%.

Carnivorous and scavenging gastropods normally show higher values of AE. For example, reported AE values for Clione limacina ranged from 82 to 98% (Bayne & Newell, 1983), and for Thais haemastoma ranged from 81 to 97% (Bayne & Newell, 1983). The scavenging gastropod festivus that Nassarius consumed excise on Tapes philippinarum, their reported AE values ranged from 94% to as high as 98% (Cheung et al., 2008). However, some predatory gastropod does show wide range of AE such as the muricid snail *Chorus giganteus* with AE valuesranged from 47% to 83% (Navarro et al., 2002); and the trumpet shell *Charonia suguenzae* with AE ranged from 45% to 93.5% (Doxa et al., 2013).

The relatively lower AE values for L. canarium recorded in this study related could be to the low concentration of ash in the food pellets used, compared with other types of food. This was in agreement with Cox & Murray (2006), who attributed the low AE for L. undosum because they preferentially consume kelps, which has low energy value compared with other macrophytes.

The food energy absorbed (EA) by adult L. canarium increased with increasing temperature (22 to 30°C) and then declined when the temperature increased 34°C. to Results from this study was quite similar with the previous study by Yukihira et al. (2000) on the effect of different temperatures (ranged from 19°C to 32°C) on pearl oysters. They found that the upper temperature tested (32 °C), although showed a decline in EA values. was not sufficiently near the lethal temperature of the oysters. Earlier study by Sobral and Widdows (1997) showed that R. decussatus, was in stress condition and showed lower EA values at higher temperatures (above 27°C). They concluded that temperature is one of the factors limiting the distribution of marine animal through its effect on their activity level and energy balance.

For the declined EA values recorded at lower temperature limit, the present finding is quite similar with the previous study by Bashevkin and Pechenik (2015)who demonstrated that the food energy absorbed by Crepidula fornicate was significantly depressed at lower temperatures. On the other hand, Sobral and Widdows (1997) reported that food energy absorbed by R. decussatus higher was low at temperature (20° C) as compared with high temperature (32°C). This previous finding quite similar with Navarro et al. (2002) who also reported lower food energy absorption higher at temperature but the temperature appears not to influence food absorbed for C. giganteus. As indicated by Ansell, (1981) and Bayne & Newell, (1983), absorption rate is not strongly affected by temperature across normal range.

CONCLUSION

The optimum temperature for food consumption and assimilation by adult L. canarium is between 26°C to 30° C. This likely indicates that L. *canarium* is well adapted to its natural habitat where the temperature ranges roughly between 26°C to 30°C. Thus, increase any or decrease in temperatures from this optimal range most likely will affect their physiological traits. Laevistrombus canarium can adapt well within this optimal temperature range, as showed by their efficiency in consuming and

digesting the given food pellet. This study not only determined the optimal temperature range for the best culture practice of this edible marine snail, but more importantly allows us to physiological understand the characteristics of the conch. which is temperature dependent like most other ectothermic organisms. However. more studies are still needed. adopting longer particularly by exposure times as well as higher temperature ranges, in order to better understand the effect of temperatures on the species.

ACKNOWLEDGEMENTS

This study was funded partly by research grant from the Ministry of Science, Technology and Innovation, Malaysia (MOSTI) through UKM fundamental research grant #FRGS/2/2014/STWN10/UKM/02/1 and Centre for Research and Innovation Management (CRIM) grant #AP-2012-013.

REFERENCES

- Abbott R.T. (1960). The genus Strombus in the Indo-Pacific. *Indo-Pac. Moll.* 1: 33-146.
- Amini S. & Pralampita W.A. (1987). Growth estimates and some biological parameters of gonggong (*Strombus canaarium*) in Bintan Riau waters. *Journal Penelitian*

Perikanan Lauti 41: 29-35.

- Ansell A.D. (1981): Experimental studies of a benthic predatorprey relationship. Feeding, egg collar growth and production in long term cultures of the gastropods drill alderi Polinices (Forbes) feeding on the bivalve Tellina tenuis (da Costa). Journal of Experimental Marine Biology and Ecology 56: 1-21.
- Bashevkin S.M. & Pechenik J.A. The interactive (2015).influence of temperature and salinity on larval and juvenile growth gastropod in the Crepidula fornicata (L.). Journal *Experimental* of Marine Biology and Ecology **470**: 78-91. doi:10.1016/j.jembe.2015.05.0 04
- Bayne B. L. & Hawkins A.J.S. (1990). Filter feeding in bivalve molluscs: controls on energy Mellinger, J.; balance. In: Truchot, J. P.; Lahlou, B. ed. Animal nutrition and transport processes. 1. Nutrition in wild domestic animals. and Comparative Physiology 5: 70-83.

- Bayne B.L & Newell R.C. (1983). Physiological energetics of molluscs. marine In: Saleuddin. A.S.M., Wilbur. K.M. (Eds.), The Mollusca, Vol. 4, Physiology (Part I). (pp. 407–523), Academic Press, New York.
- Britz P.J. (1995). The nutritional requirements of Haliotismidae and development of a practical diet for abalone aquaculture. Rhodes University South Africa. Phd Thesis.
- Bujang J.S. & Zakaria M.H. (2003). The Seagrasses of Malaysia.
 In: Short F.T. & Spalding M.D., (Eds.). World Atlas of Seagrasses (pp.152–160), California University Press.
- Bujang J.S., Zakaria M.H., & Aziz, A. (2006). Distribution and significance of seagrass ecosystems in Malaysia. Aquatic Ecosystem Health & Management 9: 203–214.
- Calow P. (1974). Some observations on the locomotory strategies and their metabolic effects in two species of fresh- water gastropods, *Ancylus fluviatilis* (Mull.) and *Planorbis contortus* Linn. *Oecologia***16**: 149–161.

- Castell L. (2003). Marine gastropods. In Aquaculture: farming aquatic animals and plants. (pp. 467-487), Fishing New Book.
- CFMC. (1999). Queen conch stock assessment and management workshop. Caribbean Fishery Management Council (CFMC), National Marine Fisheries Service, National Oceanic and Atmospheric Administration, Belize City.
- Charrier M. & Daguzan J. (1980). Consommation alimentaire: production et bilan énergétique chez *Helix aspersa* Müller (Gastéropode pulmoné terrestre). *Ann Nutr Aliment* **34**: 147- 166.
- Cheung S.G., Chan H.Y., Liu C.C. & Shin P.K.S. (2008). Effect of prolonged hypoxia on food consumption, respiration, growth and reproduction in marine scavenging gastropod *Nassarius festivus. Marine Pollution Bulletin* **57(6–12)**: 280–286.
- Chuang S. H. (1973). Life of the seashore. In S. H. Chuang (Ed.), *Animal life and nature in Singapore* (pp.150–175), Singapore University Press.

- Cob Z.C. (2008a). Biology and ecology of dog conch (Strombus canarium Linnaeus, 1758) (Gastropoda: Strombidae) from Merambong shoal, Johor straits, Malaysia. Ph.D Thesis, University Putra Malaysia.
- Cob Z.C., Arshad A., Idris M.H., Bujang J.S. & Ghaffar M.A. (2008b). Sexual Polymorphism in a Population of *Strombus canarium* Linnaeus, 1758 (Mollusca: Gastropoda) at Merambong Shoal, Malaysia. *Zoological Studies* **47(3)**: 318-325.
- Cob Z.C., Arshad A., Bujang J.S. & Ghaffar M.A. (2009a). Age, mortality and growth. population structure of Strombus canarium (Gastropoda: Strombidae): variations in male and female sub-populations. Journal of Applied Sciences 9(18): 3287-3297.
- Cob Z.C., Arshad, A., Bujang J.S. & Ghaffar M.A. (2009b). Species description and distribution of Strombus (Mollusca: Strombidae) in Johor Straits and its surrounding areas. *Sains Malaysiana* **38(1)**: 39-46.

- Cob Z.C., Arshad A., Bujang J.S. & Ghaffar M.A. (2011). Description and evaluation of imposex in *Strombus canarium* Linnaeus, 1758 (Gastropoda, Strombidae): a potential bioindicator of tributyltin pollution. *Environ. Monit. Assess.* **178**: 393-400.
- Cob Z.C., Arshad A., Bujang J.S., Amin S.M.N. & Ghaffar M.A. (2008c). Growth, Mortality, Recruitment and Yield-perrecruit of *Strombus canarium* Linnaeus, 1758 (Megastropoda: Strombidae) from the West Johor Straits, Malaysia. *Research Journal of Fisheries and Hydrobiology* **3(2)**: 71-77.
- Cob Z.C., Arshad A., Bujang J.S., Bakar Y., Simon K.D. & Mazlan A.G. (2012). Habitat preference and usage of *Strombus canarium* Linnaeus, 1758 (Gastropoda: Strombidae) in Malaysian seagrass beds. *Italian Journal* of Zoology **79(3)**: 459- 467.
- Cob Z.C., Arshad A., Bujang J.S., Husna W.N.W.H. & Ghaffar, M.A. (2014). Feeding behaviour and stomach content analysis of *Laevistrombus canarium* (Linnaeus, 1758) from Merambong shoal, Johor. *Malayan Nature Journal* **66(1 and 2)**: 159–170.

- Cob Z.C., Arshad A., Ghaffar M.A., Bujang J.S. & Muda W.L.W. (2009c). Development and Growth of Larvae of the Dog Conch, *Strombus canarium* (Mollusca: Gastropoda), in the Laboratory. *Zoological Studies* **48(1)**: 1-11.
- Cob Z.C., Japar S.B., Mazlan A.G. & Arshad A. (2005). Diversity population structure and characteristics of **Strombus** (Mesogastropod, Strombidae) in Johor Straits. In: Proceeding of 2nd Regional the Natural **Symposium** on Environment Natural and (pp.2:198-205). Resources. Universiti Kebangsaan Malaysia, Malaysia.
- Conover R.J. (1966). Assimilation of organic matter by zooplankton. *Limnol. Oceanogr.* **11**: 338-345.
- Cox T.E. & Murray Æ.S.N. (2006). Feeding preferences and the relationships between food choice and assimilation efficiency in the herbivorous marine snail *Lithopoma undosum* (Turbinidae). *Marine Biology* **148**: 1295-1306.

- Doxa C.K., Divanach P. & Kentouri M. (2013). Consumption rates and digestibility of four food items by the marine gastropod *Charonia seguenzae* (Aradas & amp; Benoit, 1870). *Journal* of Experimental Marine Biology and Ecology **446**: 10– 16.
- Egonmwan R. I. (2007). Food utilisation in a laboratory colony of the Giant African Land Snail (Swainson) (Pulmonata: Achatinidae). *Turk J. Zool.* **31**: 265-270.
- Erlambang T. & Siregar Y.I. (1995). Ecological aspects and marketing dog conch of Strombus canarium Linne, 1758 Bintan Island. at Sumatra. Indonesia. Special Publication Phuket. Marine Biological Center 15: 129-131.
- Gosselin L.A. & Qian P.Y. (1997). Juvenile mortality in benthic marine invertebrates. *Mar. Ecol. Prog. Ser.* **146**:265–282.
- Hunt H.L. & Scheibling R.E. (1997). Role ofearly post-settlement mortality in recruitment of benthic marine invertebrates. *Mar. Ecol. Prog. Ser.***155**: 269–301

- Husna W.N.W.H., Mazlan A.G. & Cob Z.C. (2017). Ontogenetic changes in feeding and food preferences of the dog conch *Laevistrombus* canarium Linnaeus 1758 (Mollusca: Gastropoda) from Merambong shoal, Malaysia. Chinese Journal of Oceanology and Limnology **35(5)**: 1230–1238.
- Husna W.N.W.H., Nurul-Amin S.M., Mazlan A.G. & Cob Z.C (2019) Effects of Temperature on Food Consumption of Juveniles Dog Conch. Laevistrombus canarium (Linnaeus 1758) in Llaboratory Condition. Journal *Sustainability* of Science Management and 14(1): 1-10.
- Kideys A.E. (1997) Physiological energetics of *Buccinum undatum* L. (Gastropoda) off Douglas, Isle of Man (the Irish Sea) Tr. *J. of Zoology* **22**: 49-61.
- Kinne, O. (1971). Salinity: Animals. Invertebrates. In: Kinne O (ed) *Marine ecology Vol 1. Part 2.* (pp.821-996), Wiley , London.

- Iglesias J.I.P., Urrutia M.B., Navarro E. & Ibarrola, L. (1998). Measuring feeding and absorption in suspension feeding bivalves: an appraisal of the biodeposition method. *J. Exp.Mar. Biol. Ecol.* **219**: 71– 86.
- Kesarcodi-Watson A., Lucas J.S. & D.W. (2001). Klumpp Comparative feeding and physiological energetics of diploid and triploid Sydney rock ovsters. Saccostrea commercialis I. Effects of oyster size. Aquaculture 203: 177-193.
- MacDonald B.A. & Thompson R.J. (1986). Influence of temperature and food availability on the ecological energetics of the giant scallop *Placopecten magellanicus*. III. Physiological ecology, the gametogenic cycle and scope for growth. *Mar. Biol.* **93**: 37– 48.
- Mason C.F. (1970). Food, feeding rates and assimilation in woodland snails. *Oecologia* **4**: 358-373.

- Navarro J.M., Leiva G.E., Gallardo C.S. & Varela, C. (2002). Influence of diet and temperature on physiological energetic of *Chorus giganteus* (Gastropoda: Muricidae) during reproductive New Zealand. conditioning. Marine Journal and of Freshwater Research 36: 321-332.
- Navarro J.M. & Torrijos R.A. (1995). Fisiología energetica de *Concholepas concholepas* (Bruguiere, 1789) (Gastropoda: Muriciae) en la bahía de Yaldad, sur de Chile. *Revista Chilena de Historia Natural* **68**: 61–77.
- Navarro J.J.M., Urrutia G.G.X. & Carrasco C. (2006). Scope for growth versus actual growth in the juvenile predatory gastropod *Chorus giganteus*. *Journal of the Marine Biological Association of the UK* 86(06): 1423–1428.
- Peck L.S., Culley M.B. & Helm M.M. (1987). A laboratory energy budget for the ormer *Haliotis tuberculata* L. *J. Exp. Mar. Biol. Ecol.* **150**: 103-123.

- Resgalla C., Elisângela J., Brasil D.S. & Salomão L.C. (2007). The effect of temperature and salinity on the physiological rates of the mussel *Perna perna* (Linnaeus 1758). *Brazilian Archives of Biology and Technology***50(3)**: 543– 556.
- Robertson R. (1961). The feeding of Strombus and related herbivorous marine gastropod. Natulae Naturae of the Academy of Natural Sciences of Philadelphia **343**: 1-9.
- Smaal AS. & Widdows, J. (1994). The scope for growth of bivalves as an integrated response parameter in biological monitoring. In: Kramer, K. J. M. (Ed.), *Biomonitoring of Coastal Waters and Estuaries*. (pp. 247–262), CRC Press, Boca Raton.
- Widdows J. & Johnson D. (1988). Physiological energetics of *Mytilus edulis*: Scope for Growth. *Marine Ecology Progress Series* **46**: 113–121.

- Sobral P. & Widdows J. (1997). Effects of elevated temperatures on the scope for growth and resistance to air exposure of the clam *Ruditapes* decussatus (L.), Portugal. from southern Scientia Marina 61(1): 163-171.
- Staikou A. & Lazaridou-Dimitriadou
 M. (1989). Feeding experiments on and energy flux in a natural population of the edible snail *Helix lucorum*L. (Gastropoda: Pulmonata: Stylommatophora) in Greece. *Malacologia* 31: 217-227.
- Walne P.R. (1972). The influence of current speed, body size and water temperature on the filtration rates of five species of bivalves. J. Mar. Biol. Ass. UK 52: 345-374
- Yukihira H., Lucas J.S. & Klumpp D.W. (2000). Comparative effects of temperature on suspension feeding and energy budgets of the pearl oysters *Pinctada margaritifera* and *P. maxima. Mar. Ecol. Prog. Ser.* 195: 179-188.